

Joomla Multi Sites

Demo JMS Installation

August 2008

Project:: Joomla Multi Sites	Customer: X
Written by: Edwin CHERONT	Reviewed by:
Starting Date: 24-Jul-2008 9:04	Review Date:
Last Update date: 20-Aug-2008 10:54	
Version : V1.0.5	
File name: Demo_Install_j156.doc	

2 Win is a trademark of Edwin2Win sprlu Belgium. Copyright 2008 Edwin2Win sprlu All right reserved.

Edwin2Win sprlu - 107 Rue des Robiniers - 7024 Ciply - Belgium VAT no: BE 0477.727.077 - RPM: Mons Dexia bank - IBAN: BE16 7775 9791 7574 BIC: GKCCBEBB Tel: +32 (0)65/84.06.98 Fax: +32 (0)65/25.00.89 email: info@jms2win.com

Table of Contents

1.	INTRODUCTION	4
2.	INSTALLATION OF THE MASTER	5
3.	INSTALLATION OF JMS ON THE MASTER SITE	.12
4.	INSTALLATION OF THE SLAVE SITES	22
5.	SELECTION OF DIFFERENT DEFAULT TEMPLATE ON EACH SITES	28



Change Control

Version	Date	Description
1.0	29-july-2008	Initial version
1.0.3	4-aug-2008	Update screen with JMS version 1.0.3 that use Joomla 1.5.5
1.0.5	19-aug-2008	Update screen with JMS version 1.0.5 that use Joomla 1.5.6 Add a slave site 'www.x2win.eu' to demonstrate that JMS can work with both domain and sub-domain



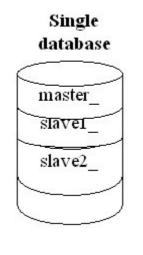
1. Introduction

This document is a demonstration of the Joomla Multi Sites installation procedure. It shows you the installation of a Master site and three slave sites.

Because we have received some questions to know if Joomla Multi Sites can work with sub-domain and domain, in this demo, there are 2 slave sites using 'sub-domain' and one slave site using a domain name.

It highlight the important point to respect to ensure each site is seen independently.

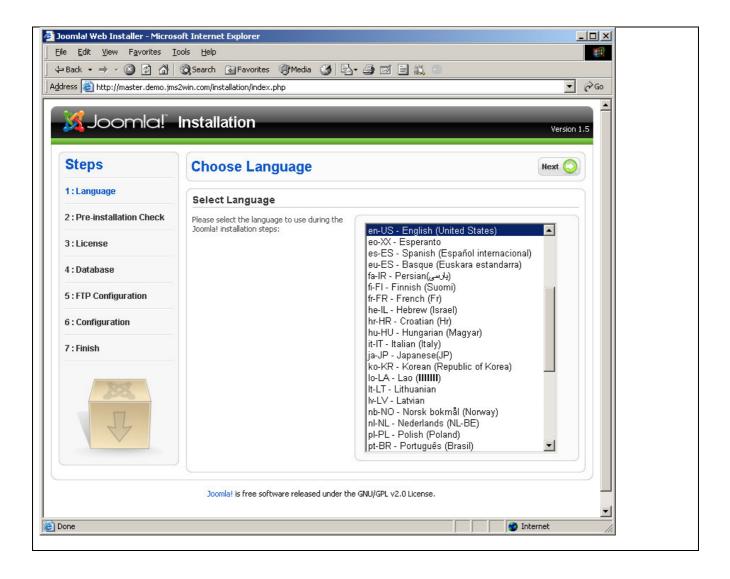
In the current demonstration we have used a single database to store the content of all the websites. We have choosen this particular architecture because there are some constrain that must be respected to avoid conflict between the websites. If you use different databases for each websites, those constrains does not exists. See the user's manual for the possible architecture.



In the case of a single database, the table prefix 'jos_' can not be used.



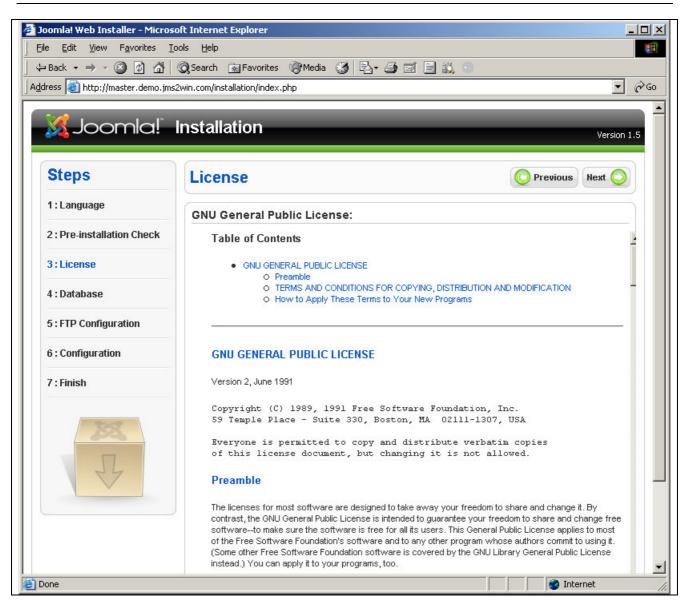
2. Installation Of the Master





Protection of the local data and the	🔇 Search 📓 Favorites 🎯 Media 🍏 🛃			
ess 🙋 http://master.demo.jms	2win.com/installation/index.php			- (
🔏 Joomla!	Installation			Version 1.5
				version 1.5
04		0		
Steps	Pre-installation Check	Check Again 🤇	🔰 🜔 Previou	Is Next 💟
1 : Language				
	Pre-installation check for Joomla	1.5.4 Production/Stal	ble [Naiki] 6	-July-2008
2 : Pre-installation Check	22:00 GMT:			
0.1:	If any of these items are not supported			
3 : License	(marked as No), your system does not meet the minimum requirements for installation.	PHP Version >= 4.3.10 - Zlib Compression Support	Yes	
4 : Database	Please take appropriate actions to correct the errors. Failure to do so could lead to your	- XML Support	Yes	
	Joomla! installation not functioning properly.	- MySQL Support	Yes	
5 : FTP Configuration		MB Language is Default	Yes	
		MB String Overload Off	Yes	
6 : Configuration		configuration,php Writable	Yes	
7 : Finish	Recommended Settings:			
		~		
	These are the recommended settings for PHP in order to ensure full compatibility with	Directive	Recommended	Actual
22	Joomla!. Joomla! will still operate even if your settings	Safe Mode:	Off	Off
	do not match.	Display Errors:	Off	On
JL		File Uploads:	On	On
		Magic Quotes Runtime:	Off	Off
		Register Globals:	Off Off	On
		Output Buffering: Session Auto Start:	Off	Off
		Jassion Multi Start;	U	UI







Steps 1: Language 2: Pre-installation Check 3: Language 1: Language 2: Language 2: Language	ess 🙋 http://master.demo.jm	ns2win.com/installation/index.php		. €	≥Go
Connection Setting: 2: Pre-installation Connection Setting: 3: License Single Joint Setting: 1: Database Single Joint Setting: 3: Configuration Single Joint Setting: 3: Configuration Single Joint Setting: 1: Single Joint Setting: Single Joint Setting:	Steps	Database Configuration		O Previous Next O	
1: License 1: Database 1: Database 1: The first deep is database configuration 1: Configuratio	1 : Language	Connection Settings:			
The first step is database configuration is con	2 : Pre-installation Check		Basic Settings		
Is Database Is Database Is Database Is the Configuration Is configuration Basic Settings Sett the type of database from the drop down bit. The wing periods the M95QL account of madden server, a down name provided by your database server, not sure. The database meet, a down name provided by your database server, not sure. Set the hospit of database from the drop down bit. The wing you database server, not sure. Set the hospit of the database from the drop down bit. The wing you database server, not sure. Advanced Settings Set how to house with the use with 200kl the server on sure. Advanced Settings Set how to house with the database. Database Name Is the same database between the master site and the slave site, the most important is to full database. The same database between the master site and the slave site, the most important is to full there prefix table than 'jos_' for the all sites due to a bug in Joomla standard installation that destrop present in jos See user's manual for more database, with other table prefix (ie. Slave1_, slave2) want to keep 'jos_' table for the users. Master Master Master database in the slave site, we will use the same database with other table prefix (ie. Slave1_, slave2) a want to keep 'jos_' table for the users. Master Mas	}:License			This is probably MySQL	
Fir FP Configuration Section by the type of diabase from the dopole of the diabase server, here are been address of the diabase server, here the MySQL account is maddery for the diabase server, here the MySQL account for here address and the view of the diabase server, here the MySQL account is maddery for the diabase server, here the MySQL account is maddery for the diabase server, here the MySQL account is maddery for the diabase server, here the MySQL account is maddery for the diabase server, here the MySQL account is maddery for the diabase server, here the MySQL account is maddery for the diabase server, here the MySQL account is maddery for the diabase server. Advanced Settings Second is use. Advanced Settings Sether the two to handle existing tables from a previous its adder for the diabase with out the use of house address of the diabase of the diabase server. The second is address and the second is more than one allowing a specific diabase more than one allowing tables from a previous its data for the diabase of th	: Database		Host Name		
accomparation a: Configuration a: Configuration b: Configuration configuration b: Configuration configuration<	i: FTP Configuration		Iniysub-12	This can be the default	
Finish Donda's will be installed on. The may not. Will be installed on. The may not. Seconda will be installed on. The may not. Seconda will be installed on. The may not. Maximum Control will be installed on. The may not. Seconda will be installed on. The may not. Maximum Control will be installed on. The may not. Seconda will be installed on. The may not. Maximum Control will be installed on. The may not. Maximum Control will be installed on. The may not. Maximum Control will be installed on. The may not. Maximum Control will be installed on. Maximum Contrele will be installed on. <td>: Configuration</td> <td></td> <td></td> <td> username provided by your hosting provider, or one that </td> <td></td>	: Configuration			 username provided by your hosting provider, or one that 	
so thek with your hosting provider if you are with your hosting provider if you are by Site accurt is mandatery access your delabase. This access your have to install the slave of another database to avoid the deletion of the users. Master access accord the delabase. Access accord the deletion of the users.	' : Finish	Joomla! will be installed on. This may not		your database server.	
First with able rank of the database Between the thick of the database Advanced Settings Seven how to have detables from a provider. This is the database	- Bart	so check with your hosting provider if you are		MySQL account is mandatory for site security. This is the	
where a table point out we wind abases of the database is a part of the database is an experiment of the database is a part of the database is a	200		*****	access your database. This	
Advanced Settings Sector balow is an advanced Settings Sector balow is a stallation. Enter a table prefix to be used for this Joomlal installation. Enter a table prefix to be used for this Joomlal installation. Enter a table prefix to be used for this Joomlal installation. The a table prefix to be used for this Joomlal installation. The advanced Settings Advanced Settings Backup Old Tables Tran previous for tables Transport and the slave site, the most important is to U there prefix table than 'jos_' for the all sites due to a bug in Joomla standard installation that destroy present in jos See user's manual for more detail on possible architecture. We have chosen 'master_' table prefix (ie. Slave1_, slave2) a want to keep 'jos_' table for the master database, in that case, you have to install the slave sint auto the deletion of the users. Master Slave database database	25	These must already exist for the database		hosting provider. Some hosting providers allow	
select how to handle existing tables from a previous installation. Enter a table prefix to be used for this Joonial installation. Enter a table prefix to be used for this Joonial installation. Enter a table prefix to be used for this Joonial installation. The advanced Settings Advanced Setting		Advanced Settings	Database Name	name per account. If this is	
en sharing the same database between the master site and the slave site, the most important is to ut ther prefix table than 'jos_' for the all sites due to a bug in Joomla standard installation that destroy present in jos See user's manual for more detail on possible architecture. We have chosen 'master_' table prefix for the master website the slave site, we will use the same database with other table prefix (ie. Slave1_, slave2) a want to keep 'jos_' table for the master database, in that case, you have to install the slave site to a slave site. Master Slave database to avoid the deletion of the users. Master Slave database to avoid the deletion of the users.			edwinwin_jms	the Advanced Settings	
a divanced Settings Delete existing tables Advanced Settings Delete existing tables From exercise Joonial Table Prefix Delete existing tables From exercise Joonial Table Prefix Table Prefix Table Prefix Table Prefix Table the prefix table is the prefix table. The used for backup The used for backu				differentiate more than one	
Delete existing tables Any existing backup tables from previous Joonla' Delete existing tables from previous Joonla' Delete existe, the most important is to U ther prefix table than 'jos_' for the all sites due to a bug in Joonla standard installation that destroy present in jos See user's manual for more detail on possible architecture. We have chosen 'master_' table prefix for the master website the slave site, we will use the same database with other table prefix (ie. Slave1_, slave2) in want to keep 'jos_' table for the master database, in that case, you have to install the slave sum other database to avoid the deletion of the users. Master database database			- Advanced Settings		
en sharing the same database between the master site and the slave site, the most important is to ut ther prefix table than 'jos_' for the all sites due to a bug in Joomla standard installation that destroy present in jos See user's manual for more detail on possible architecture. we have chosen 'master_' table prefix for the master website architecture. we have chosen 'master_' table prefix for the master website architecture. we have chosen 'master_' table prefix for the master website architecture. we have chosen 'master_' table prefix for the master website architecture. we have chosen 'master_' table prefix for the master website architecture. we have chosen 'master_' table prefix for the slave site, slave2) a want to keep 'jos_' table for the master database, in that case, you have to install the slave stable for the users.					
The prefix table prefix table internet The sum of the same database between the master site and the slave site, the most important is to up there prefix table than 'jos_' for the all sites due to a bug in Joomla standard installation that destroy present in jos See user's manual for more detail on possible architecture. We have chosen 'master_' table prefix for the master website the slave site, we will use the same database with other table prefix (ie. Slave1_, slave2) The want to keep 'jos_' table for the master database, in that case, you have to install the slave standard installation of the users. Master Slave database to avoid the deletion of the users.			 Backup Old Tables 	from previous Joomla!	
en sharing the same database between the master site and the slave site, the most important is to us ther prefix table than 'jos_' for the all sites due to a bug in Joomla standard installation that destroy present in jos See user's manual for more detail on possible architecture. We have chosen 'master_' table prefix for the master website the slave site, we will use the same database with other table prefix (ie. Slave1_, slave2) a want to keep 'jos_' table for the master database, in that case, you have to install the slave standard to the deletion of the users. Master Slave database database				Do not use the prefix 'bak_'.	
en sharing the same database between the master site and the slave site, the most important is to u ther prefix table than 'jos_' for the all sites due to a bug in Joomla standard installation that destroy present in jos See user's manual for more detail on possible architecture. We have chosen 'master_' table prefix for the master website he slave site, we will use the same database with other table prefix (ie. Slave1_, slave2) a want to keep 'jos_' table for the master database, in that case, you have to install the slave standard the deletion of the users. Master Slave database database			[master_		
ther prefix table than 'jos_' for the all sites due to a bug in Joomla standard installation that destroy present in jos See user's manual for more detail on possible architecture. We have chosen 'master_' table prefix for the master website he slave site, we will use the same database with other table prefix (ie. Slave1_, slave2) u want to keep 'jos_' table for the master database, in that case, you have to install the slave stand another database to avoid the deletion of the users. Master Slave database database	ne			🔰 🚺 🖉 Internet	
ther prefix table than 'jos_' for the all sites due to a bug in Joomla standard installation that destroy present in jos See user's manual for more detail on possible architecture. We have chosen 'master_' table prefix for the master website the slave site, we will use the same database with other table prefix (ie. Slave1_, slave2) a want to keep 'jos_' table for the master database, in that case, you have to install the slave stand another database to avoid the deletion of the users. Master Slave database database	1 • .1	1 / 1			
present in jos See user's manual for more detail on possible architecture. We have chosen 'master_' table prefix for the master website the slave site, we will use the same database with other table prefix (ie. Slave1_, slave2) a want to keep 'jos_' table for the master database, in that case, you have to install the slave stanother database to avoid the deletion of the users. Master Slave database database					
he slave site, we will use the same database with other table prefix (ie. Slave1_, slave2) a want to keep 'jos_' table for the master database, in that case, you have to install the slave stanother database to avoid the deletion of the users. Master Slave database database					unat destroy
a want to keep 'jos_' table for the master database, in that case, you have to install the slave s another database to avoid the deletion of the users. Master Slave database database	we have ch	nosen 'master_' tab	ole prefix for	the master v	vebsite
Another database to avoid the deletion of the users. Master Slave database database					
Master Slave database database	want to keep	•		ou have to 1nstall th	e slave si
database database	-				
	-	Vigeter			
	-		ie .		
	-		\geq		

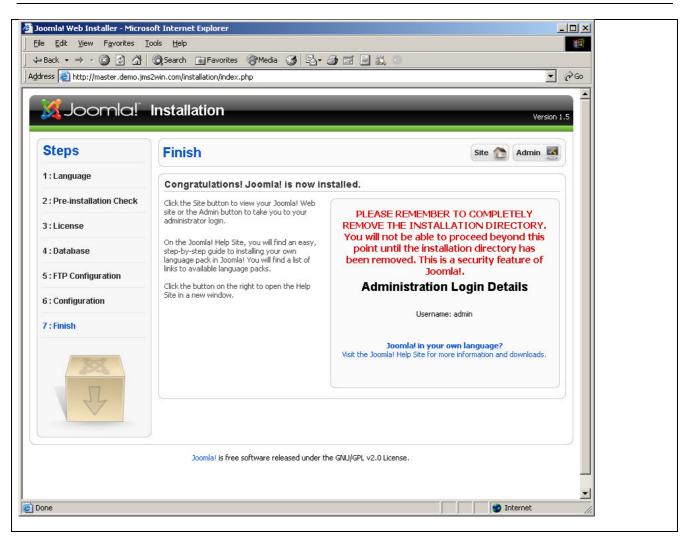


Land Land Land Land Land Land Land Land	Search FTP Configuration	Version 1.5
1 : Language	FTP Configuration:	
2 : Pre-installation Check	Due to file system permission restrictions on	Desis Cattions
3 : License	Linux and other Unix systems (and PHP Safe Mode restrictions), an FTP layer is used to handle file system manipulation and enable Joomla! installers.	C Yes Enable FTP file system layer
4 : Database	Enter an FTP username and password with	© No
5 : FTP Configuration	access to the Joomla! root directory. This will be the FTP account that handles all file system operations when Joomla! requires FTP access	FTP Password
6 : Configuration	to complete a task. For security reasons and if the option is	FTP Root Path
7 : Finish	available, it is best to create a separate FTP user account with access to the Joomla! installation only and not the entire Web server.	Autofind FTP Path Verify FTP Settings
X	Note: If you are installing on a Windows Operating System, the FTP layer is not required.	Advanced Settings
24		
	Joomla! is free software released under the	e GNU/GPL v2.0 License.



Law .	② Search ऒ Favorites ③ Media ③ □ □ 2win.com/installation/index.php			à co
1				
🔏 Joomla!	Installation		Version 1.	5
Steps	Main Configuration		C Previous Next C	
: Language				
: Pre-installation Check	Site Name:			
: License	Enter the name of your Joomla! site.	Site Name	MS Demo - Master	
: Database				
: FTP Configuration	Confirm the Admin E-mail and Password.			
: Configuration	Enter your e-mail address. This will be the e-mail address of the Web site Super Administrator. Enter a new password and then confirm it in the	Your E-mail Admin Password	info@jms2win.com	
' : Finish	appropriate fields. Along with the username admin , this will be the password that you will use to login to the Administrator Control Panel at the end of the installation.	Confirm Admin Password	*****	
285	If you are migrating, you can ignore this section. Your current settings will be automatically migrated.			
	Load sample data, restore or migrate bac	ked-up content		
44	Important!: It is strongly recommended that new Joomla! users install the default sample data. To do this, select the option and/click on the button <i>before</i> moving to the next stage.	 Install Default Sample Data 	Installing sample data is strongly recommended for beginners. This will install sample content that is included in the Joomla! installation package.	
	Before leaving the installation, you can populate the site database with data. There are three ways to do this:	Install Sa	mple Data	
	 Default sample data can be inserted. To do this, select the first option and click the Install Sample Data button. 	Script	site by the com_migrator tool to conform. Enter the table prefix of the old site and enter the encoding used in old site (_150 setting in language file or as seen in browser info/encoding/source). Joanial 1.5 migration 5QL scripts need to be	
	2a. A Joomlal 1.5.x compatible SQL script file can be uploaded from a localhost and executed on the site. This could be for installing localised sample data or restoring a Joomlal 1.5.x backup. The script should have the correct table prefixes, be in UTF-8 encoding	Maximum Upload Size	Joomla 1.5.x compatible and should have the appropriate table prefix. Your server's maximum file upload size is 16.00MB	
ne	I have the currect table prenxes, be in 01F-6 encoding		Internet	





Now we have **renamed** the Standard Joomla Installation file (**installation** directory)



3. Installation Of JMS on the Master site

Ele Edit View Favorites Tools Help P Back P Back Address Attress Address Address </th <th>🖉 JMS Demo - Master - Administration -</th> <th>Microsoft Internet Explorer</th>	🖉 JMS Demo - Master - Administration -	Microsoft Internet Explorer
Address	Eile Edit View Favorites Tools He	łp
Address	🗘 🕂 Back 🔹 🔿 🗸 🚳 🖓 🖓 🖓 Seard	ch 👔 Favorites 🍘 Media 🧭 🛃 - 🎒 🕅 - 🗐 🎎 🕥
Joomla! JMS Demo - Master Joomla! Administration Login Use a valid username and password to gain access to the Administrator Back-end. Return to site Home Page Language Default	particular	
Joomla! Administration Login Use a valid username and password to gain access to the Administrator Back-end. Return to site Home Page Language Default		
	Joomla! Administra Use a valid username and password to gain access to the Administrator Back-end.	ation Login Username admin Password AXXXXXXXX Language Default



Joomla! JMS Den	no - Master				Version 1.5.6
e Menus Content Components	Extensions Tools	Help	👫 Preview	💮 0 🛛 🚨 1	Logout
Extension Manager	Module Manager				Q Help
Install Components Modules	E Template Manager	Templates			
Jpload Package File Package File: \$156\projects\multisites\	Delivery\dis <mark>t\com_multisites_V1.0</mark>	0.5.zip Browse Upload File & Install			
nstall from Directory hstall Directory: /home.10.15/edwinwin/	jms/demo/tmp	Install			
nstall from URL stall URL: http://		Install			
	Joomla! is Free Softwar	are released under the GNU/GPL License.			
nsion Manager : Install - Mozilla Firefox					<u>_ </u>
dit View History Bookmarks Iools He					0
	ter.demo.jms2win.com/administral				4
ble 🔻 🚨 Cookies 🕶 🛄 CSS 🔹 📰 Forms 💌 💻	Images 🔹 🕕 Information 🔹 🤇	🕘 Miscellaneous 👻 🥜 Outline 👻 🚆 Resize 👻 🌽 To	iols 🔹 🔛 View Source	🔹 🤌 Optior	ns 🕶 🗹 🕕
ultsites slave 1 J 1.5.5 - Administration 📧 🔐		win 💽 📓 Extension Manager : Install			Arraigo 1 5 5
Itsites slave 1 J 1.5.5 - Administration AM Joomla! JMS Dem Menus Content Components Extension Manager	10 - Master Extensions Tools	win 💽 📓 Extension Manager : Install	Preview		Q
Soomla! JMS Dem Menus Content Components	10 - Master Extensions Tools				
Joomla! JMS Dem Menus Content Components Extension Manager	10 - Master Extensions Tools	Help			© Logout
Joomla! JMS Dem Menus Content Components Extension Manager Install Components Modules	10 - Master Extensions Tools	Help			© Logout
Joomal JMS Dem Menus Content Components Extension Manager Install Components Modules Install Component Success	DO - Master Extensions Tools Plugins Languages	Help	K Preview	20 31	© Logout
Menus Content Components Menus Content Components Extension Manager Install Components Modules Install Component Success oomla Multi Sites. ingle Joomla installation using multiple configuration files, it is strongly recommended to never use 'jos fe have notice that standard Joomla installation	IDD - Master Extensions Tools Plugins Languages Figurations. Is possible to connect on multiple of the use of the prefix. Event for the use of the prefix is possible to connect on the process can delete the use of the	Help Templates Itiple databases or use the same database with ne master site.	Me Preview (20 31	© Logout
Menus Content Components Menus Content Components Extension Manager Install Components Modules Install Component Success Ormala Multi Sites. ingle Joorna installation using multiple confl fith benefit of multiple configuration files, it is strongly recommended to never use "isstallationsure also that you have enought rights to co backup directory 'Amer.10.15/edwinwin/im is directory contain ALL the joonla core files that	Image: Non-angle of the second state of the second stat	Help Templates Ittiple databases or use the same database with the master site. sers present in jos_users table. s. This is required to install the patches in the statements/com_multisites/backup_on_install' is created and the statements/com_multisites/backup_on_install' is createments/com_multisites/backup_on_install' is createments/com_mul	Marce Preview (20 31	© Logout
Menus Content Components Menus Content Components Extension Manager Extension Manager Install Components Modules Install Component Success Install Component	Image: No Master Extensions Tools Plugins Languages Figurations. Image: Note that the second s	Help Templates Ittiple databases or use the same database with ne master site. sers present in jos_users table. s. This is required to install the patches in the stronents/com_multisites/backup_on_install' is creater. n.	Marce Preview (20 31	© Logout
Menus Content Components Menus Content Components Extension Manager Extension Manager Install Components Modules Install Component Success Install Component	Image: No Master Extensions Tools Extensions Tools Plugins Languages Figurations. Is possible to connect on multiple is possible to connect on multiple prefix. Event for the user and update joomla files s.' as table prefix. Event for the user and update joomla files s.'demo/administrator/component using the MultiSites administration read that you enter the registration as component. as will be displayed during the administration	Help Templates Ittiple databases or use the same database with the master site. sers present in jos_users table. s. This is required to install the patches in the stronents/com_multisites/backup_on_install' is creater. n. icode sent by email.	Marce Preview (20 31	© Logout
Menus Content Components Menus Content Components Extension Manager Extension Manager Install Components Modules Install Component Success Install Component Success Install Component Success Domla Multi Sites. Ingle Joomla installation using multiple configuration files, it is strongly recommended to never use 'joe fe have notice that standard Joomla installate Install of the paches can be performed by is component is not registered. ease consider to registered. ease consider to registered. ease consider to registered. ease consider to register this component. you have purchased this component, it will be analy ou are a new user, it will be proposed to buy this	Image: No Master Extensions Tools Extensions Tools Plugins Languages Figurations. Is possible to connect on multiple is possible to connect on multiple prefix. Event for the user and update joomla files s.' as table prefix. Event for the user and update joomla files s.'demo/administrator/component using the MultiSites administration read that you enter the registration as component. as will be displayed during the administration	Help Templates Ittiple databases or use the same database with the master site. sers present in jos_users table. s. This is required to install the patches in the stronents/com_multisites/backup_on_install' is creater. n. icode sent by email.	Marce Preview (20 31	© Logout
Menus Content Components Menus Content Components Extension Manager Extension Manager Install Components Modules Install Component Success Install Component	Image: No Master Extensions Tools Extensions Tools Plugins Languages Figurations. Is possible to connect on multiple is possible to connect on multiple prefix. Event for the user and update joomla files s.' as table prefix. Event for the user and update joomla files s.'demo/administrator/component using the MultiSites administration read that you enter the registration as component. as will be displayed during the administration	Help Templates Ittiple databases or use the same database with the master site. sers present in jos_users table. s. This is required to install the patches in the stronents/com_multisites/backup_on_install' is creater. n. icode sent by email.	Marce Preview (20 31	© Logout
Menus Content Components Menus Content Components Extension Manager Extension Manager Install Components Modules Install Component Success Modules Install Component Success Installation Using multiple configuration files, it is strongly recommended to never use 'jos fe have notice that standard Joomia installat nsure also that you have enought rights to co Dackup directory 'home.10.15/edwinwin/jm is component is not registered. Ease consider to register this component. You have purchased this component, it will be ask you are a new user, it will be proposed to buy this you dont want to register this component, you have purchased this component, it will be ask you are a new user, it will be proposed to buy this you and want to register this component, you have purchased this component, it will be ask you are a new user, it will be proposed to buy this you and want to register this component, it is component in you want register this component. Register	Image: No Master Extensions Tools Extensions Tools Plugins Languages Figurations. Is possible to connect on multiple is possible to connect on multiple prefix. Event for the user and update joomla files s.' as table prefix. Event for the user and update joomla files s.'demo/administrator/component using the MultiSites administration read that you enter the registration as component. as will be displayed during the administration	Help Templates Ittiple databases or use the same database with the master site. sers present in jos_users table. s. This is required to install the patches in the stronents/com_multisites/backup_on_install' is creater. n. icode sent by email.	Marce Preview (20 31	© Logout

빌 😥 View Sites - Mozilla Firefox			
EI Eile Edit View History Bookmarks Iools Help			0
E Elle Edit Yiew Higtory Bookmarks Iools Help L	sk=m. 🔹 🕨 🌖	G• Google	Q
🔤 🥥 Disable 🔹 🚨 Cookies 🖛 🛄 CSS 🔹 Forms 🔹 Images 🔹 🕕 Information 🔹 🔅 Miscellaneous 🔹 🏑 Outline 🗧 🚆 Re	esize 🔹 🥜 Tools 🔹 🔁	View Source 🝷 🔑	Options 🕶 🛷 🕕
🚽 \ominus Disable 🗸 🗟 Cookies 👻 🖂 CSS 🕫 Forms 🗸 🗷 Images 🔪 🕕 Information T 🗇 Miscellaneous T 🏑 Outline T 🐩 Re			
Joomla! JMS Demo - Master			Version 1.5.5
Site Menus Content Components Extensions Tools Help	1	Preview 💮 O	🇯 1 Logout
Site Manager	ſ	oelete Edit	New Help
Manage sites Check patches User's Manual Check for Updates About us			
Thank you for the registration. It is completed SUCESSFULLY.			
Some patches are not installed. Please check patches and proceed with patch installation to allow mutlisites working properly.			
	- Si	elect server - 💌	- Select db - 💌
# 🔲 10 Site name domains dt	b server D	B Prefix	User
Display # 20 💌			
Joomial is Free Software released under the GNU/GPL License.			
Select Check Patches			



ck patches installation - Microsoft Internet Explorer		
Edk Yew Favorites Look Help		2 2
lack + → - 🗿 🗗 🐴 🔞 Search 🗟 Favorites 👘		
ss 🐌 http://master.demo.jms2win.com/administrator/index.php	<pre>?cption=com_multisitesbtask=checkpatches</pre>	
🔏 Joomla! 🛛 JMS Demo - Mas	ster	Yersion 1.5.4
Here Control Conservation Extension	Tools Hole (B	Freview 🗇 0 🦛 1 🤍 Logout
e Menus Content Components Extension	is Tools Help 📔	Henew 00 and 0 Logon
Check patches installation		install Cancel Help
alches definition version: 1.0.3		
Files	Status	
administrator/includes/) php	Not OK	
	Mutistes definition not present Configuration redefinition not possible Installation redefinition not possible	
	Actions	_
	O Add 1 line O Update 2 lines	
includes/s.php	Not OK	
	thutisities definition not present Configuration redefinition not possible Installation redefinition not possible	
	Actions:	
	O Add 1 line O Update 2 lines	
includes php	Not OK	
	File Not Found	
	Actions	
e		🔮 Internet
k on "Install"		



JMS Demo - Master - Administration - Microsoft Internet Explorer	
Elle Edit View Favorites Tools Help	-
4-Back ▼ → ▼ ② ⑦ △ ◎ Search ⓐ Favorites ③ Media ③ ◎ □ ↓ ③ ☑ □ ↓ ○	
Address 🗃 http://master.demo.jms2win.com/administrator/index.php?option=com_multisites&task=checkpatches	<u>▼</u> 🖓 Go
<image/> <complex-block><complex-block><image/><image/><image/><image/><image/><image/><image/><image/><image/><image/><image/><image/><image/><image/><image/></complex-block></complex-block>	
	-
Done	



Section Manager
Menu Manager Language Manager User Manager Image: Sobal Configuration Image: Im



Image: Check patches installation - Mozilla Firefox Image: Elle Edit View History Bookmarks Tools Help Image: Check patches installation - Mozilla Firefox						
		10 m				
	P					
🗕 🛹 🝷 🕪 – 🕑 🐼 🏠 🕍 http://mastr	er.demo.jms2win.com/administrator/index.php?option=com_	multisites&task=cf 🔹 🕨 🌖 🖸 Google				
🚽 🥥 Disable 🔹 🚨 Cookies 🔹 🖂 CSS 🔹 📰 Forms 🔹 🔳	Images 🔹 🕕 Information 🔹 🌕 Miscellaneous 👻 🥒 Out	line = 🖉 🖁 Resize = 🥜 Tools = 💿 View Source = 🤌 Options = 🛷 🕕				
⊾ 🔯 Multsites slave 1 J 1.5.5 - Administration 🔝 🛛 👯 2	:40plan.ovh.net / mysql5-12 / edwin 🔝 🛛 🜠 Check p	atches installation 🛛 🔹				
	- D04					
🕺 Joomla!" JMS Dem	o - Master	Version 1.5.5				
Site Menus Content Components	Extensions Tools Help	📑 Preview 💮 0 🚨 2 🧕 Logout				
Check patches insta	allation	a 🖸 🖸 🖸				
	Uninstall Cancel Help					
Patches definition version: 1.0.4						
Files	Status					
administrator/includes/uccs.php includes/	OK OK					
includes/	OK					
installation	OK					
installation/includes s.php	OK					
xmirpc/includes/	OK					
configuration.php	OK					
administrator/components/com_config/						
	and the second sec					
Congratulation, all the patches are successful	lly installed.					
	Joomla! is Free Software released under the GNU/C	PL License.				
ntil here natches for	additional extension	does not appears in the list of file				
_		does not appears in the list of inc				
patches as they are r	not yet installed.					
lick on CANCEL to ret	turn in the Joomla Mu	ılti Sites				
ew Sites - Mozilla Firefox						
<u>E</u> dit <u>V</u> iew Hi <u>s</u> tory <u>B</u> ookmarks <u>T</u> ools <u>H</u> elp						
🔹 🏟 🔹 💽 🚺 🌃 📓 http://master.de	emo.jms2win.com/administrator/index.php#	V D Google				
)isable • 🧟 Cookies • 🔤 CSS • 📰 Forms • 🔳 Ima	ages 🔹 🕕 Information 🔹 🌍 Miscellaneous 🔹 🥜 Outlin					
		e 🛪 👞 Resize 🛪 🖉 Tools 🛪 😪 View Source 🛪 🚧 Options 🛪 💓 🕔				
Multsites slave 1 J 1.5.5 - Administration 💽 🗍 🛺 240pl	lan.ovh.net / mysql5-12 / edwin 🔝 🗍 🔯 View Sites					
	lan.ovh.net / mysql5-12 / edwin 🔝 🗍 🔯 View Sites					
Multsites slave 1 3 1.5.5 - Administration 🗃 🤼 240pl	lan.ovh.net / mysql5-12 / edwin 🔝 🗍 🔯 View Sites					
Multsites slave 1 J 1.5.5 - Administration 🗃 🤼 240pl	lan.ovh.net / mysql5-12 / edwin 💽 🔯 View Sites - Master	Version 1.5.5				
Aultsites slave 1 3 1.5.5 - Administration 💿 🤼 240pl	lan.ovh.net / mysql5-12 / edwin 💽 🔯 View Sites - Master	Version 1.5.5				
lultsites slave 1 J 1.5.5 - Administration 💿 🖗 240pl	lan.ovh.net / mysql5-12 / edwin 💽 🔯 View Sites - Master	Version 1.5.5				
Nultsites slave 1 J 1.5.5 - Administration Ref. 240pl	lan.ovh.net / mysql5-12 / edwin 💽 🔯 View Sites - Master	Version 1.5.5				
Aultsites slave 1 3 1.5.5 - Administration 💿 🤼 240pl	lan.ovh.net / mysql5-12 / edwin 💽 🕅 View Sites - Master Extensions Tools Help	Version 1.5.5				
Multsites slave 1 3 1.5.5 - Administration R 240pl	lan.ovh.net / mysql5-12 / edwin 💽 🕅 View Sites - Master Extensions Tools Help	Version 1.5.5				
Multsites slave 1 3 1.5.5 - Administration R 240pl	lan.ovh.net / mysql5-12 / edwin 💽 🕅 View Sites - Master Extensions Tools Help	Version 1.5.5				
Multsites slave 1 J 1.5.5 - Administration R 240pl	lan.ovh.net / mysql5-12 / edwin 💽 🕅 View Sites - Master Extensions Tools Help Manual Check for Updates About us	Version 1.5.5 Preview © 0 🛋 2 © Logout Delete Edit New Help				
Multisites slave 1 J 1.5.5 - Administration Acceleration Acceleration	lan.ovh.net / mysql5-12 / edwin 💽 🕅 View Sites - Master Extensions Tools Help Manual Check for Updates About us	Version 1.5.5 Preview © 0 🛋 2 © Logout Delete Edit Version New Help - Select server - V - Select db - V				
Multisites slave 1 J 1.5.5 - Administration Acceleration Acceleration	lan.ovh.net / mysql5-12 / edwin 💽 🕅 View Sites - Master Extensions Tools Help Manual Check for Updates About us	Version 1.5.5 Preview © 0 🛋 2 © Logout Delete Edit Version 1.5.5 New Help - Select server - V - Select db - V				
Multisites slave 1 J 1.5.5 - Administration Image: Content Components Image: Content Components <td>Ian.ovh.net / mysql5-12 / edwin View Sites Waster Katensions Tools Help Aanual Check for Updates About us ame domains</td> <td>Version 1.5.5 Preview © 0 🛋 2 © Logout Delete Edit Version 1.5.5 Version 1.5.5 Logout Help Help</td>	Ian.ovh.net / mysql5-12 / edwin View Sites Waster Katensions Tools Help Aanual Check for Updates About us ame domains	Version 1.5.5 Preview © 0 🛋 2 © Logout Delete Edit Version 1.5.5 Version 1.5.5 Logout Help Help				
Multisites slave 1 J 1.5.5 - Administration Acceleration Acceleration	Ian.ovh.net / mysql5-12 / edwin View Sites Waster Katensions Tools Help Aanual Check for Updates About us ame domains	Version 1.5.5 Preview © 0 🛋 2 © Logout Delete Edit Version 1.5.5 Version 1.5.5 Logout Help Help				
Multisites slave 1 J 1.5.5 - Administration Image: Content Components Image: Content Components <td>Ian.ovh.net / mysql5-12 / edwin View Sites Waster Katensions Tools Help Aanual Check for Updates About us ame domains</td> <td>Version 1.5.5 Preview © 0 🛋 2 © Logout Delete Edit Version 1.5.5 New Help - Select server - V - Select db - V</td>	Ian.ovh.net / mysql5-12 / edwin View Sites Waster Katensions Tools Help Aanual Check for Updates About us ame domains	Version 1.5.5 Preview © 0 🛋 2 © Logout Delete Edit Version 1.5.5 New Help - Select server - V - Select db - V				
Multsites slave 1 J 1.5.5 - Administration R 240pl	Ian.ovh.net / mysql5-12 / edwin View Sites Waster Katensions Tools Help Aanual Check for Updates About us ame domains	Version 1.5.5 Preview © 0 🛋 2 © Logout Delete Edit Version 1.5.5 Help - Select server - V - Select db - V				
Multisites slave 1 J 1.5.5 - Administration	Ian.ovh.net / mysql5-12 / edwin View Sites Master Aanual Check for Updates About us ame domains Display # 20 •	Version 1.5.5 Preview © 0 🛋 2 © Logout Delete Edit Version 1.5.5 Help - Select server - V - Select db - V				
Multistes slave 1 J 1.5.5 - Administration Image 240pl Image Step JMS Demo Site Menus Content Components E Image Sites Check patches User's N # ID Site n manage sites Check patches User's N # ID Site n	Ian.ovh.net / mysql5-12 / edwin View Sites Master Annual Check for Updates About us ame domains Display # 20 • Slave sites.	Version 1.5.5 Preview © 0 🛋 2 © Logout Delete Edit Version 1.5.5 Help - Select server - V - Select db - V				
Multistes slave 1 J 1.5.5 - Administration Image 240pl Image Step JMS Demo Site Menus Content Components E Image Sites Check patches User's N # ID Site n manage sites Check patches User's N # ID Site n	Ian.ovh.net / mysql5-12 / edwin View Sites Master Annual Check for Updates About us ame domains Display # 20 • Slave sites.	Version 1.5.5 Preview © 0 🛋 2 © Logout Delete Edit Version 1.5.5 Help - Select server - V - Select db - V				
Multistes slave 1 J 1.5.5 - Administration Image 240pl Image Step JMS Demo Site Menus Content Components E Image Sites Check patches User's N # ID Site n Site Manager Site n Site n # ID Site n Site Manage sites Check patches User's N	Ian.ovh.net / mysql5-12 / edwin View Sites Waster Kanual Check for Updates About us Anual Check for Updates About us Display # 20 • Slave sites. Sites.	Version 1.5.5 Preview © 0 🛋 2 © Logout Delete Edit Version 1.5.5 Help - Select server - V - Select db - V				
Multistes slave 1 J 1.5.5 - Administration A 240pl Joomla! JMS Demo Site Menus Content Components E Site Manage sites Check patches User's N # ID Site here, there is no sets define some slave sor the demo, we have	Ann.ovh.net / mysql5-12 / edwin View Sites Master Master Annual Check for Updates About us anne domains Display # 20 • Slave sites. sites. choosen to create:	Image: Constraint of the server Image: Constraint of the server Image: Constraint of the server Image: Constraint of the server Image: Constraint of the server Image: Constraint of the server Image: Constraint of the server Image: Constraint of the server Image: Constraint of the server Image: Constraint of the server Image: Constraint of the server Image: Constraint of the server Image: Constraint of the server Image: Constraint of the server Image: Constraint of the server Image: Constraint of the server Image: Constraint of the server Image: Constraint of the server Image: Constraint of the server Image: Constraint of the server Image: Constraint of the server Image: Constraint of the server Image: Constraint of the server Image: Constraint of the server Image: Constraint of the server Image: Constraint of the server Image: Constraint of the server Image: Constraint of the server Image: Constraint of the server Image: Constraint of the server Image: Constraint of the server Image: Constraint of the server Image: Constraint of the server Image: Constraint of the server Image: Constraint of the server Image: Constraint of the server				
Multistes slave 1 3 1.5.5 - Administration Image 240pl Image Stee JMS Demo Site Manager Image Sites Manage sites Check patches User's N # ID Site n mtil here, there is no sets define some slave sor the demo, we have Site n	Ann.ovh.net / mysql5-12 / edwin View Sites Master Master Annual Check for Updates About us anne domains Display # 20 • Slave sites. sites. choosen to create:	Version 1.5.5 Preview 0 2 Cogout C				
Multisites slave 1 J 1.5.5 - Administration	Annovh.net / mysql5-12 / edwin • Master • Master	version 1.5.5 Preview © 0 2 © Logout Delete Edit New Help Select server • • • Select db • • db server DB Prefix User				
Multistes slave 1 J 1.5.5 - Administration All 240pl Joomal JMS Demo Site Manager Site Manager Manage sites Check patches User's N # 0 Site n site Site Site n # 0 Site n site Site n Site n # 0 S	Annet / mysql5-12 / edwin View Sites Master Annual Check for Updates About us Anne domains Display # 20 • Slave sites. sites. choosen to create: e1.demo.jms2win.com e2.demo.jms2win.com	version 1.5.5 Preview © 0 2 © Logout Delete Edit New Help Select server • • • Select db • • db server DB Prefix User				
Multistes slave 1 J 1.5.5 - Administration	Annet / mysql5-12 / edwin View Sites Master Annual Check for Updates About us Anne domains Display # 20 • Slave sites. sites. choosen to create: e1.demo.jms2win.com e2.demo.jms2win.com	version 1.5.5 Preview © 0 2 © Logout Delete Edit New Help Select server • • • Select db • • db server DB Prefix User				
Multisites slave 1 J 1.5.5 - Administration	Annet / mysql5-12 / edwin View Sites Master Annual Check for Updates About us Anne domains Display # 20 • Slave sites. sites. choosen to create: e1.demo.jms2win.com e2.demo.jms2win.com	version 1.5.5 Preview © 0 2 © Logout Delete Edit New Help Select server • • • Select db • • db server DB Prefix User				



lick (on ľ	NC VV	to create	a slave							
			tration - Mozilla Firefo	ж		916					1×
	<u>∕</u> iew Hi <u>s</u> → ⊘		narks <u>T</u> ools <u>H</u> elp	ana in 200 an and a da	inistruction discussion and a Deschi		itee		- Google		
					ninistrator/index.php?optic				1000	ations * 🔊	
			istration 💽 🗼 240pla				Master - Adm		- Jource y of		-
	oor	ndal	JMS Demo	Master							
			CINC Derric	Indaster						Version 1.	
Site M	lenus	Content	Components E	xtensions Tool	ls Help			💹 Pre	eview 💮 0 🗳	2 🥝 Logo	đ
X	Site	Detail	S:[New]						Save Ca	ncel Help	
		ID	slave1	1							
Li	ist of dor	main names		2win.com		0					
							corresponding Use comma o domain name.	list of domain name g to this directory (ID) r newline to separate ur_domain.com,			
	DE	3 host name		ome from standard	Joomla configuration		your_domain.	com)			
		DB user									
	'k: Save o				t you to Joomla installa			site			
ave t	k: Save o	operation wi	ill create a new directo	Joomlal is Free Sc	offware released under th			site			Version 1
ave t	k: Save o	operation wi	ill create a new directo	Joomlal is Free Sc	offware released under th			site	Mereview Preview	w 🖄 0 1	Version 1
ave t	the of Menus	descr	t Components	Joomial is Free So no - Maste	oftware released under th			site	Mereview Delete	2	
ave t Site P	the of Menus	descr mla! conten e Man	t Components	Joomial is Free Sc TO - Maste Extensions	oftware released under th		ense.	site	0	2	¥ 2 [©] Log
Ave t Site I Mana Th -Y yo	the of Menus Menus Site oge sites fou can pome 10. When the	descr mai conten s Chee slave1' is di now map y .15/edwinw e DNS will b an go to yoo	tiption JMS Dem Components Components ager ck patches Use eployed. rour new domain (sk vin/ims/demo'.	Joomial is Free So DO - Maste Extensions er's Manual CO ave1.demo.jms2w r new domain (pe Joomia will reque	offware released under th If Tools Help Check for Updates vin.com) to the direct rhaps you have to west you a new installa	e GNU/GPL Li About us tory ait 24 hours	<pre>>>>>>>>>>>>>>>>>>>>>>>>>>>>>>>>>>>></pre>	site	0	2	¥ 2 [©] Log
Ave t Site I Mana Th -Y yo	the of Menus Menus Site oge sites fou can pome 10. When the	descr mai conten s Chee slave1' is di now map y .15/edwinw e DNS will b an go to yoo	tiption JMS Dem Components Components Components Components Cournew domain (sle in/ims/demo'. See updated with your ur new domain and	Joomial is Free So DO - Maste Extensions er's Manual CO ave1.demo.jms2w r new domain (pe Joomia will reque	offware released under th If Tools Help Check for Updates vin.com) to the direct rhaps you have to west you a new installa	e GNU/GPL Li About us tory ait 24 hours	<pre>>>>>>>>>>>>>>>>>>>>>>>>>>>>>>>>>>>></pre>	site	Delete	Edit	¥ 2 [©] Log
Ave t Site I Mana Th -Y yo	the of Menus Menus Site oge sites fou can pome 10. When the	descr mai conten s Chee slave1' is di now map y .15/edwinw e DNS will b an go to yoo	tiption JMS Dem Components Components Components Components Cournew domain (sle in/ims/demo'. See updated with your ur new domain and	Joomial is Free So DO - Maste Extensions er's Manual CO ave1.demo.jms2w r new domain (pe Joomia will reque	offware released under th If Tools Help Check for Updates vin.com) to the direct rhaps you have to west you a new installa	e GNU/GPL Li About us tory ait 24 hours	>>>>>>>>>>>>>>>>>>>>>>>>>>>>>>>>>>>>>>	db server	Delete	Edit	12 October 19 Contraction New Help
ave t Site I Mana Mana Th 'h -Y yo o -P	k: Save o Che (Joo) Menus Joo) Site age sites he site 's four can fo When the but will ca lease us	descr mla! conten e Man s Cher slavet' is di nov map y .16/edwinw e DNS will b an go to you se a new d	tiption JMS Dem Components Components Components Components Components Use ck patches Use eployed. See updated with your ur new domain (sla in/ims/demo'. be updated with your ur new domain and b prefix for each site	Joomlal is Free Sc DO - Maste Extensions er's Manual C ave1.demo.jms2w r new domain reque e and NEVER use t	Tools Help Tools Help Check for Updates kin.com) to the direct rhaps you have to west you a new installa jos' as prefix.	e GNU/GPL Lis About us tory tait 24 hours	bense.		Delete - Select se	Edit	Log € Vew Help elect db - ▼
Ave t Site I Mana Mana Th 'h 'h Yh Yh Yh Yh Yh Yh Yh Yh Yh Y	the of th	descr descr Conten conten s Chec slave1' is di now map y .15/edwinw e DNS will b an go to yoo use a new d	tiption JMS Dem Components Components Components Components Components Use ck patches Use eployed. See updated with your ur new domain (sla in/ims/demo'. be updated with your ur new domain and b prefix for each site	Joomlal is Free Sc DO - Maste Extensions er's Manual C ave1.demo.jms2w r new domain reque e and NEVER use t	Tools Help Tools Help Check for Updates kin.com) to the direct rhaps you have to west you a new installa jos' as prefix.	e GNU/GPL Li About us tory ait 24 hours ation (as usu domain ve1.demo jms	bense.		Delete - Select se	Edit	Log € Vew Help elect db - ▼
Ave t Site I Mana Mana Th 'h 'h Yh Yh Yh Yh Yh Yh Yh Yh Yh Y	the of th	descr descr Conten conten s Chec slave1' is di now map y .15/edwinw e DNS will b an go to yoo use a new d	tiption JMS Dem Components Components Components Components Components Use ck patches Use eployed. See updated with your ur new domain (sla in/ims/demo'. be updated with your ur new domain and b prefix for each site	Joomlal is Free So NO - Maste Extensions er's Manual C ave1.demo.jms2w r new domain (pe Joomla will reque e and NEVER use ' Site name	offware released under the Tools Help Check for Updates vin.com) to the direct rhaps you have to we est you a new installa jos' as prefix.	e GNU/GPL Li About us tory ait 24 hours tion (as usu ve1.demo jms	sense.	db server	Delete - Select se	Edit	Log € Vew Help elect db - ▼



3	Jc	om	nla!" J	INS L					101	sion 1.5.4		
Site	Mei		Content	Compon	ents Ext	ensions	Tools Help	👫 Preview 🔇	20 🛋 2 🧕	Logout		
	8	Site	Details	: [Nev	v]			- Sav	ve Cancel	Q Help	24	
	List	of dom	ID: ain names:	slave2	. demo. jms2	win.com		× ()				
				Paramet	ters that con	ne from sta	ndard Joomla configura	tion				
		DB I	nost name: DB: DB profim									
			DB prefix:									
			DB user:									
			DB user: password:									
R	emark:		DB user: password:	create a r	new director	y and will re	direct you to Joomla in:	stallation to let you	setup this site			
R	emark:		DB user: password:	<mark>create a r</mark>	new director	y and will re	direct you to Joomla int	stallation to let you	<mark>setup this site</mark>			
R	emark:		DB user: password:				direct you to Joomla int					
R	emark:		DB user: password:						setup this site			
		Save op	DB user: password: eration will	loom	lal is Free Soff	1.1.2ra ralaase						
		Save op	DB user: password: eration will	loom		1.1.2ra ralaase						ersion
×		Save op	DB user: password: eration will	loom	lal is Free Soff	1.1.2ra ralaase			Internet	w ©0		
×-	Joc Menus	Save op mic Cont	DB user: password: eration will	Dem	lel is Free Soff	er	ad under the ONLICOL Line		Internet			
te	Joc Menus	Save op mic cont e Ma	DB user: password: eration will 1! JMS ent Comp	Demo	lel is Free Soff	er	Help		Internet	w ©0	# 1	° Lo
te Man	JOC Menus Site	Save op mic cont e Ma s ci	DB user: password: eration will 1! JMS ent Comp nager neck patches	Demo	o - Mast	er Tools	Help		Internet	w ©0	# 1	о Lo
te Man	Menus Menus Sil age site You can home.10 When th ou will can	Save op Cont cont s Cl x2win' is now may .15/edwin e DHS wi an go to 2	DB user: password: eration will 1! JMS ent Comp nager nager heck patches deployed. p your new don win jms/den II be updated	Demic Donents User' with your in ain and Jo	D - Mast Extensions s Manual w.x2win.eu) to new domain (p	Tools Check for Ug o the director perhaps you h	Help dates About us y w installation (as usual).		Internet	w ©0	# 1	о Lo
te Man	Menus Menus Sil age site You can home.10 When th ou will can	Save op Cont cont s Cl x2win' is now may .15/edwin e DHS wi an go to 2	DB user: password: eration will 1! JMS ent Comp nager nager heck patches deployed. p your new don win jms/den II be updated	Demic Donents User' with your in ain and Jo	D - Mast Extensions s Manual w.x2win.eu) to new domain (pomla will requ	Tools Check for Ug o the director perhaps you h	Help dates About us y w installation (as usual).		Internet	w 🐑 0	A 1	C Lo
te Man	Menus Menus Sil age site You can home.10 When th ou will can	Save op Cont cont s Cl x2win' is now may .15/edwin e DHS wi an go to 2	DB user: password: eration will 1! JMS ent Comp nager nager heck patches deployed. pyour new don win jms/den II be updated	Demo Donents User' wrain (ww no'. writh your r nain ad Jc reach site	D - Mast Extensions s Manual w.x2win.eu) to new domain (pomla will requ	Tools Check for Ug o the director perhaps you h	Help dates About us y w installation (as usual).		Internet	w 🐑 0	A 1	C Lo He
te Man	Menus Menus Sil age site You can home.10 When th ou will c Please u	Save op Cont Con	DB user: password: eration will 1! JMS ent Comp nager nager heck patches deployed. pyour new don win jms/den II be updated	Demo Donents User' wrain (ww no'. writh your r nain ad Jc reach site	D - Mast Extensions s Manual w.x2win.eu) to new domain (c pomla will requand NEVER us)	Tools Check for Ug o the director perhaps you h	Help Jodates About us y have to wait 24 hours), w installation (as usual). fix.	db server	Internet Image: Select server	w 🕑 0 Edit	March 1	C Lo He
te Man	Menus Menus Sil age site home.10 When th ou will c Please t	Save op Cont Con	DB user: password: eration will all JMS ant Comp nager heck patches deployed. p your new don win/jms/dem li be updated your new don v db prefix for slave1	Demo Donents User' wrain (ww no'. writh your r nain ad Jc reach site	D - Mast Extensions s Manual w.x2win.eu) to new domain (c pomla will requand NEVER us)	Tools Check for Ug o the director perhaps you h	Help Help y have to wait 24 hours), w installation (as usual). fix.	db server com	Internet Image: Select server	w 🕑 0 Edit	March 1	C Lo He
te Man T yy ''' yy '''	Menus Menus Sit age site he site ' You can home.10 When th ou will c Please u	Save op Cont Cont e Ma s CI x2win' is now maj .15/edwin an go to j sise a nev ID slave1	DB user: password: eration will ieration will ieration will ieration will ieration will ent Comp nager nager heck patches deployed. pyour new do nwin/jms/dent II be updated oyour new do nwin/jms/dent slave1 slave2	Demo Donents User' wrain (ww no'. writh your r nain ad Jc reach site	D - Mast Extensions s Manual w.x2win.eu) to new domain (c pomla will requand NEVER us)	Tools Check for Ug o the director perhaps you h	Help pdates About us y have to wait 24 hours), w installation (as usual), fix. domains slave1.demo.jms2win.	db server com	Internet Image: Select server	w 🕑 0 Edit	March 1	C Lo He



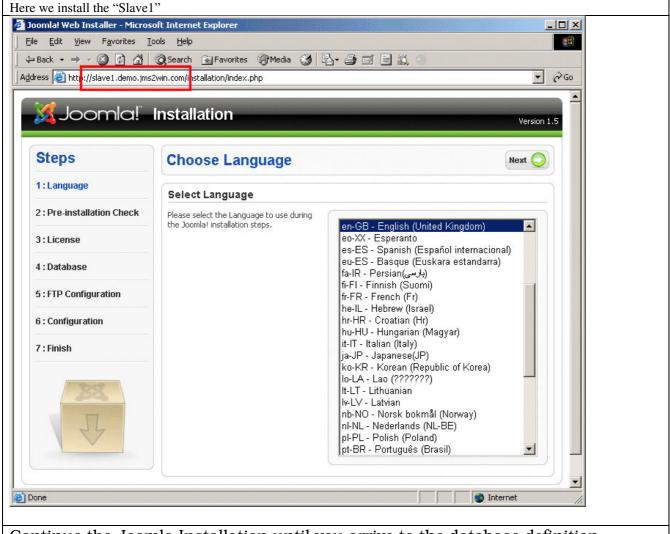
:/jms/demo/*.*	*
	Ext Size ↓Date Attr
ioo []	<dir> 00-00-1980 00:00</dir>
] [administrator]	<dir> 06-07-2008 22:40 -755</dir>
][cache]	<dir> 06-07-2008 22:40 -755</dir>
[components]	<dir> 24-07-2008 07:48 -755</dir>
[images]	<dir> 06-07-2008 22:40 -755</dir>
	<dir> 24-07-2008 07:49 -755</dir>
[installation]	<dir> 24-07-2008 07:49 -755</dir>
lianguage	<dir> 06-07-2008 22:40 -755</dir>
] [libraries]	<dir> 06-07-2008 22:40 -755</dir>
llogs]	<dir> 06-07-2008 22:40 -755</dir>
(media)	<dir> 06-07-2008 22:40 -755</dir>
[modules]	<dir> 06-07-2008 22:40 -755</dir>
[multisites]	<dir> 24-07-2008 08:00 -755</dir>
[plugins]	<dir> 06-07-2008 22:40 -755</dir>
[templates]	<dir> 06-07-2008 22:40 -755</dir>
][mp]	<dir> 24-07-2008 07:49 -755</dir>
mirpc]	<dir> 06-07-2008 22:40 -755</dir>
Configuration	php 1,812 24-07-2008 07:20 -644
robots	txt 304 06-07-2008 22:40 -644
) configuration	php-dist 3,362 06-07-2008 22:39 -644
COPYRIGHT	php 1,174 06-07-2008 22:39 -644
CREDITS	php 12,776 06-07-2008 22:39 -644
htaccess	txt 2,663 06-07-2008 22:39 -644
lindex	php 2,051 06-07-2008 22:39 -644
index2	php 590 06-07-2008 22:39 -644
INSTALL	php 4,344 06-07-2008 22:39 -644
	php 17,816 06-07-2008 22:39 -644
LICENSES	php 30,703 06-07-2008 22:39 -644
CHANGELOG	php 36,234 06-07-2008 22:38 -644
-	
:/jms/demo/multisites/*.*	* 1
lame	Ext Size ↓Date Attr
[]	<dir> 00-00-1980 00:00</dir>
[slave1]	<dir> 19-08-2008 10:17 -755</dir>
[slave2]	<dir> 19-08-2008 10:20 -755</dir>
[x2win]	<dir> 19-08-2008 11:06 -755</dir>
config_multisites	php 306 19-08-2008 10:37 -644

installation directory is restored and a "mutisites" directory is created with the slave sites directory.



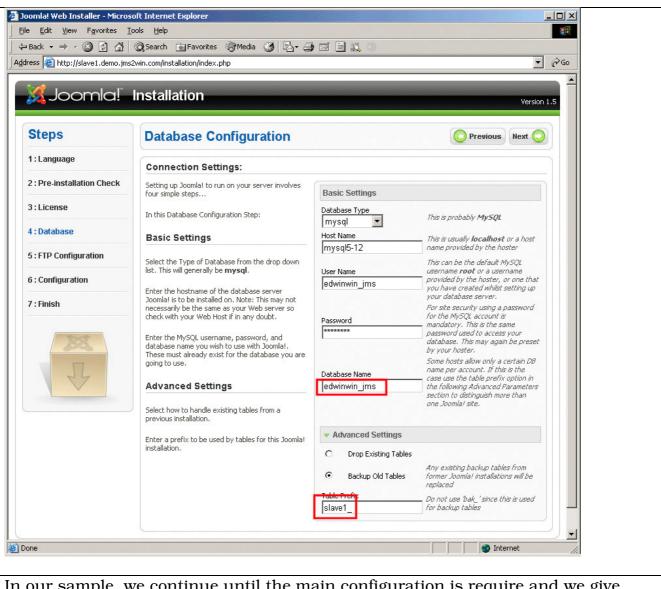
4. Installation Of the Slave Sites

Now, as the slave sites are defined, it is possible to connect on your domain slave sites and repeat the Joomla Installation.



Continue the Joomla Installation until you arrive to the database definition. In our sample, we have selected the same database than the master but we have change the table prefix "slave1_"



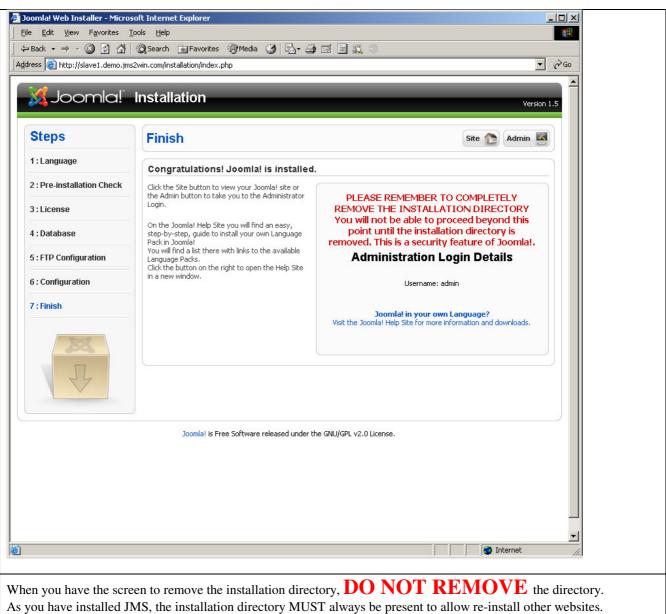


In our sample, we continue until the main configuration is require and we give another title to the site



	😡 Search 👔 Favorites 🛞 Media 🧭 🔂 🗸 🍎			▼ ∂G0
ess 🥘 http://slave1.demo.jms:	zwin.com/installation/index.php			
Steps	Main Configuration		O Previous Next	
l : Language				
2 : Pre-installation Check	Site Name:			
3 : License	Enter the name of your Joomla! site,	Site Name	JMS - Demo SLAVE no 1	
1 : Database				
5 : FTP Configuration	Confirm the Admin E-mail and Passwo	ord.		
6 : Configuration	Enter your e-mail address, this will be the e-mail address of the site Super Administrator. Enter the password and then confirm it in the	Your E-mail	info@jms2win.com	
7 : Finish	following fields. This will be the password that you will need at the end of the installation process to login to the Administrator Control Panel together	Admin Password Confirm Admin Password	*****	
J.L	with the username admin. If you are migrating you can ignore this section as your current settings will be automatically migrated. Load Sample Data, Restore, or Migrat	te Backed Up	Content	
	Important! It is strongly recommended that new Joomla! Users should install the default Sample Data. This requires selecting the option <i>and</i> clicking on the button before moving to the next stage.	Install Default Sample Data	Installing this is strongly recommended for beginners. It will install default sample content that is included in the Joomla! installation package.	
	Before leaving the installation you can populate the site database with data. There are three options to do this:	Insta	II Sample Data	
	 Default Sample Data can be inserted - To do this select the first option and click the Install Sample Data button. 	C Load Migration Script	The migration script needs to be created on the old site by the com_migrator tool to conform. Enter the table prefix of the old site and enter the encoding used in old site (_150 setting in language file or as seen in browser	
	2.a Joomla! 1.5 Compatible SQL Script File can be uploaded from local host and executed on the site. This could be for installing localised sample data or restoring a Joomla 1.5 backup. The script		info/encoding/source), Joomla/ 1.5 Migration SQL scripts need to be Joomla 1.5 Compatible and should have the appropriate table prefix,	
	should have the correct table prefixes, should be in utf-8 encoding and should comply with Joomla! 1.5 database schema.	Maximum Upload Size Old Table	Your server's maximum file upload size is 16.00MB.	
		Prefix		





You can directly select administration.



Internet Explorer	
↓ ⇒ Back ▼ ⇒ ▼ ③ ② △ ② Search → Favorites ③ Media ③ ▷ ▼ → → ₩ ▼ □ △ ○ Address 圖 http://slave1.demo.jms2win.com/administrator/	
Address 🕘 http://slave1.demo.jms2win.com/administrator/	
Joomla! JMS - Demo SLAVE no 1	
Joomla! Administration Login Use a valid username and password to gain access to the Administrator Back-end. Return to site Home Page Return to site Home Page Language Default	
Joomlal is Free Software released under the GNU/GPL License.	
🙆 Done	
Ne poue	111

Now you can repeat the operation for the other slave sites. In our demo, we have create Slave2

You can supervise the installation of the slave sites when you go into the master / manage sites. This show you the site names and database parameters.



te	Menus	Con	tent Components	Extensions	Tools	Help		腾 Previe	w 🗇 0	🚨 1 🛛 🔨 Log
8	Sit	te Ma	anager					Contraction Delete	Edit	New Help
Ma	<u>nage site</u>	<u>s</u> (Check patches User	's Manual 🔰 (Check for Up	odates About us		- Select serv	/er - 🔽 - !	Select db - 💌
#		ID	S	ite name		domains	db server	DB	Prefix	User
1	0	slave1	JMS - Demo SLAVE no 1			slave1.demo.jms2win.com	mysql5-12	edwinwin_jms	slave1_	edwinwin_jms
2	0	slave2	JMS - Demo Slave no 2			slave2.demo.jms2win.com	mysql5-12	edwinwin_jms	slave2_	edwinwin_jms
3	0	x2win	JMS - Demo domain www	.x2win.eu		www.x2win.eu	mysql5-12	edwinwin_jms	x2win_	edwinwin_jms
					Dis	play # 20 💌				



5. Selection of different default template on each Sites

We received multiple questions concerning the template and if each site can select its own default template.

The answer is YES. Each website can select it own default template.

The particularity of the Template and Languages is that they are only installed on the Master site. The installation on a slave site is disabled.

In our demo, we have used different default of Joomla standard 1.5.6

Master	rhuk_milkyway
Slave 1	JA_Purity
Slave 2	beez
X2win	beez